

3D PRINTING

Old Town Library

Spring Edition April - June 2024



TABLE OF CONTENTS

	INTRODUCTION	
	3D Printing Overview	
	3D Printing Guidelines	
	3D Printing Resources	
	Spotlight - Makers Making Change	
)	Spring Computer & Technology Classes	
/	Filament Colors	
	Quick Prints	
	QUICK PRINTS	
	Figures/Models/Toys	
	Assistive Tech, Gadgets, & Handy Stuff	
	Fidget Toys & Puzzles	
	Bookmarks	
	Great for Gifts	
	SEASONAL PRINTS	
	Spring Has Sprung	
	Earth Day	
	College Decision Day	
	Star Wars Day	
)	Mother's Day	
	Pride Month	
	FEEDBACK	
	Catalog Feedback Form	

3D PRINTING OVERVIEW


Libraries and 3D Printing

Libraries have always been the great equalizer for information and computer access, and having a 3D printer available opens 3D technology to all ages and skill sets. 3D printing also supports people developing knowledge and skills in STEM activities (Science, Technology, Engineering, and Math), allowing community members to create, design and innovate in new and inspiring ways

What printers and materials do you use?

The Library currently has one Dremel DigiLab 3D45 3D Printer, located in the 2nd floor computer lab at the Old Town Library. The DigiLab can print objects up to 10" x 6" x 6.7" in a variety of single colors.

The Library uses plant-based, recyclable PLA plastic (#7). PLA does not contain BPA and is not heat resistant. Objects created on the 3D printer are not food safe.



Can anyone use the 3D printer?

3D printing is available for all ages and open to the public. You do not need a library card to submit a 3D print or to watch items being printed on the 3D printer. However, only trained library staff will handle the 3D printer and associated equipment.

What does it cost?

3D printing cost is \$0.10 per gram of filament used. Total cost is based on the estimate given by the printing software program (plus tax). Printing charges are collected at pickup. Most 3D print items cost \$5 or less. When filling out a submission form, customers can select a maximum amount.

When will I get my 3D printed item?

Print times vary based on size, complexity, and the number of 3D prints waiting to be processed. Typically, 3D prints take between 5-14 days to be completed. For a current timeline estimate, please contact <u>3DPrinting@poudrelibraries.org</u>

How do I start?


- 1. Visit our <u>Resources</u> page for modeling software, design libraries, and tutorials
- 2. Choose or create a 3D model to print
- 3. Save the model as .stl file or .3mf file (maximum size 50 MB)
- 4. Submit your 3D printing request

Contact Us

3DPrinting@poudrelibraries.org

3D Printing is available at:

Poudre River Public Library District Old Town Library 201 Peterson Street Fort Collins CO 80524



3D PRINTING GUIDELINES

Intended Use

The Library strives to offer community access to technologies that inspire creativity, learning and innovation. A 3D printer is available at the Old Town Library for library users to make three-dimensional objects using a design that is uploaded from a digital computer file. The Library's 3D printer may only be used for lawful purposes and be for objects appropriate for a public library.

Guidelines

- 1. Users will not be permitted to use the Library's 3D printer to create material that is:
 - a. prohibited by local, state or federal law
 - b.unsafe, harmful, dangerous, or an immediate threat to the well-being of others
 - c. construed as having the intent to harm
 - d. obscene or otherwise inappropriate for the Library environment
 - e.in violation of another's intellectual property rights
- 2. The print must fit within the printer's volume.
- 3. Printed objects must not infringe upon any third party's intellectual property rights. By submitting content or objects, the user agrees to assume all responsibility for, and shall hold the library harmless in, all matters related to patented, trademarked, or copyrighted materials.
- 4. The library is not responsible for any damage, loss, or security of data arising from the use of its computers, equipment or network, nor for the functionality or quality of content produced on the 3D printer.
- 5. Responsibility for removing rafts and supports is up to the user. The library cannot guarantee model quality or stability, or confidentiality of designs.
- 6. Only designated library staff and volunteers will have direct access to the 3D printer. Customers are welcome to come watch the 3D printer in action in the Old Town Library computer lab during open hours.
- 7. The Library reserves the right to refuse any 3D print request.
- 8. Use of the 3D Printer is subject to Poudre River Public Library District Policies, including but not limited to the Library Facility Usage Policy.

Removing Supports

Supports can be removed with many household tools. Using needle-nose pliers, butter knives or clam shuckers, cuticle trimmers, nail clippers, sandpaper, and small files is the easiest way to remove supports. Adults should help children use tools to remove supports on their 3D printed objects.

- Use a butter knife or clam shucker to loosen or pop off large sections of support structure.
- Remove large sections of support structure by prying them off with the pliers.
- Trim delicate sections with the cuticle trimmers or nail clippers
- File down rough spots with sandpaper or with small files. Using a Dremel/rotary tool works well, too.



3D PRINTING RESOURCES



Ready-to-Print 3D Designs

<u>Winter 3D Print Catalog</u> - Poudre Libraries' 3D Print Catalog for Jan - Mar 2024. Fun, ready-to-go 3D print ideas recommended by the library's print staff.



<u>Thingiverse</u> - MakerBot's searchable design library community.

<u>Printables</u> - Prusa Resarch's searchable design library community.

<u>MyMiniFactory</u> - A curated social platform for 3D printable objects.



<u>TechOWL 3D Print Catalog</u> - Temple University's assistive techoriented design library.



Free 3D Modeling Software

<u>Tinkercad</u> - a browser-based 3D design platform, now part of Autodesk (free version available).

<u>Sketchup</u> - comes in free or pro versions. Get the <u>Sketchup STL</u> from the Extension Warehouse.

Blender - a free and open source 3D creation suite.



3D Modeling Tutorials

How to Fix and Repair Your 3D Files

How to Make Strong 3D Prints



Blender and Tinkercad tutorials are available through the library's access to LinkedIn Learning (previously Lynda.com)

3D Printers on the Cutting Edge

TED Talks on 3D Printing



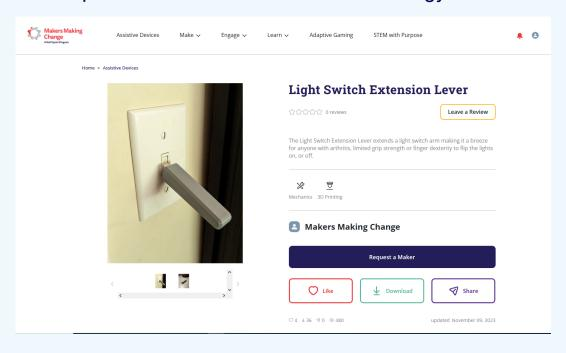
SPOTLIGHT - MAKERS MAKING CHANGE



Makers Making Change is a program of the Neil Squire Society (a Canadian organization that strives to empower people with disabilities) that connects people with disabilities to makers who can build affordable assistive technology for them.

They have an extensive <u>Assistive Devices Library</u> that includes the option to download the files and 3D print them yourself OR to request a Maker to create it for you.

Additionally, if you're interested, you can volunteer to be a Maker and volunteer to help those in need of assistive technology.



Interested in more Assistive Technology programs for Coloradans? Check out the Colorado Assistive Technology Act Program HERE.

SPRING COMPUTER & TECH CLASSES

Computer Comfort / Computación básica

- Wednesday, April 3rd at 6:00-7:30pm
- Old Town Library Large Meeting Room Combo

Online Safety with a Crime Prevention Expert

- Thursday, April 4th at 3:00-4:30pm
- Council Tree Library Large Meeting Room

Missed a class? Check out our website to view posted slides and handouts from classes!

https://www.poudrelibraries. org/classes/

Intro to CAD and 3D Modeling

- Tuesday, April 9th at 6:00-7:30pm
- Old Town Library Large Meeting Room 1

Google Accounts / Cuentas de Google

- Wednesday, May 1st at 6:00-7:30pm
- Old Town Library Large Meeting Room Combo

Accessibility Technology & You Panel

- Sunday, May 5th at 2:00-3:30pm
- Old Town Library Large Meeting Room Combo

Excel I

- Tuesday, May 7th at 1:00-2:30pm
- Old Town Library Large Meeting Room Combo

Accessible Tech on the Go

- Saturday, May 11th at 1:00-2:30pm
- Old Town Library Large Meeting Room Combo


Excel II

- Tuesday, May 14th at 1:00-2:30pm
- Old Town Library Storytime Room

Coding for Equality

- Sunday, June 30th at 3-4:30pm
- Old Town Library Large Meeting Room Combo

Interested in a class? Find more information & register HERE!



FILAMENT COLORS





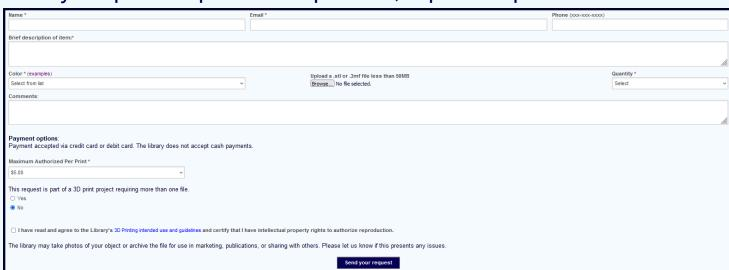


QUICK PRINTS!

New to 3D Printing? Not sure what to print? Check out some of our ideas to get started!

If you find a print you like, follow these easy steps to have it printed:

- 1. Click on the link or scan the QR code in the catalog.
- 2. Make sure to check the footnotes in the catalog to see if this print needs to be scaled down or submitted in multiple jobs.
- 3. Download the file(s) needed.
- 4. Head to the 3D print request form on our website: https://www.poudrelibraries.org/3dprinting/
- 5. Input your contact information & a brief description of the print.
- 6. Upload the .stl or .3mf file you got earlier. Indicate color and quantity needed.
- 7. If your print has additional specifications (needs to be scaled down, has multiple parts, etc), please make a note of that in the comments.
- 8. Finally, indicate a maximum price for the print and if the file submitted is part of a project.
- 9. If your print requires multiple files, repeat steps 2-8 for each file.



FIGURES/MODELS/TOYS



FISH FOSSILS¹

Thingiverse

PRINTING SPECIFICATIONS

Dimensions: 83 mm x 30 mm x 9 mm

Weight: 10.83 g Time to Print: 1h 4min

Approx. Cost: \$1.08

https://www.thingiverse.com



BUILD A T-REX²

Thingiverse

PRINTING SPECIFICATIONS

Dimensions: 126 mm x 126 mm x 1.5mm

Weight: 15.64 g Time to Print: 1h 45min

Approx. Cost: \$1.56

https://www.thingiverse.com/thing



ROBOT ACTION FIGURE³

Thingiverse

PRINTING SPECIFICATIONS

Dimensions: 62 mm x 55 mm x 40 mm

Weight: 39.21 g

Time to Print: 3h 45min

Approx. Cost: \$3.92



https://www.thingiverse.com/



TOTORO FAMILY FINGER TOYS⁴

PRINTING SPECIFICATIONS

Dimensions: 122 mm x 47 mm x 60 mm

Weight: 48.59 g (total, 3 pieces)

Time to Print: 4h 49min (total, 3 pieces)

Approx. Cost: \$4.86 (total)

https://tinyurl.com/printables

- 1. Fish Fossilz by muzz64 is licensed under the Creative Commons Attribution Non-Commercial No Derivatives license.
- 2. Tyrannosaurus splicing toys by IME3D2011 is licensed under the Creative Commons Attribution license. a. Dimensions based on all pieces laid flat, not assembled.
- 3. Maker Faire Robot Action Figure PIP (with supports): 2015 3D Printer Shoot Out Test Models by MAKE is licensed under the Creative Commons - Attribution - Share Alike license.
- 4. Totoro Family (finger toys) by erikaheidi is licensed under a Creative Commons (4.0 International License) Attribution-ShareAlike license. a. Estimates based off printing one each of the three Totoros.

ASSISTIVE TECH, GADGETS, & HANDY STUFF



SPAGHETTI MEASURING TOOL¹

Printable

PRINTING SPECIFICATIONS

Dimensions: 93 mm x 74 mm x 2 mm

Weight: 4.08 g
Time to Print: 26min
Approx. Cost: \$0.41

https://tinyurl.com/printables-spaghetti-too



3M COMMAND HOOK²

Printables

PRINTING SPECIFICATIONS

Dimensions: 64 mm x 24 mm x 17 mm

Weight: 5.90 g Time to Print: 29min Approx. Cost: \$0.59

https://tinyurl.com/printables-command-hool



BAG CARRIER³

Thingiverse

PRINTING SPECIFICATIONS

Dimensions: 122 mm X 100 mm x 15 mm

Weight: 54.03 g
Time to Print: 4h 40min

Approx. Cost: \$5.40



https://www.thingiverse.com/thing:2701924



KEY TURNER⁴

Thingiverse

PRINTING SPECIFICATIONS


Dimensions: 74 mm X 71 mm x 6 mm

Weight: 10.86 g
Time to Print: 1h
Approx. Cost: \$1.09

https://www.thingiverse.com/thing:2802083

- 1. Pasta Spaghetti mesuring tool Kitchen gadget by ixeft is licensed under a Creative Commons (4.0 International License) Attribution— Noncommercial—Share Alike license.
- 2. <u>Simple 3M Command Hook</u> by <u>alex49312</u> is licensed under a <u>Creative Commons (4.0 International License) Attribution</u> license. a. Estimates based off the medium-sized hook.
- 3. <u>Bag Carrier</u> by <u>darkytoothpaste</u> is licensed under the <u>Creative Commons Attribution</u> license. a. Estimates based off printing the medium-sized carrier.
- 4. <u>Key Turner</u> by <u>makersmakingchange</u> is licensed under the <u>Creative Commons Attribution Share Alike</u> license. a. Screw for securing key not included.

FIDGET TOYS & PUZZLES



KOBAYASHI FIDGET CUBE¹

PRINTING SPECIFICATIONS


Dimensions: 81 mm X 41 mm x 20 mm

Weight: 45.74 g Time to Print: 4h 3min

Approx. Cost: \$4.57



https://www.thingiverse.com/



FIDGET GEAR²

Thingiverse

PRINTING SPECIFICATIONS

Dimensions: 51 mm X 38 mm x 15 mm

Weight: 14.16 g Time to Print: 1h 19min

Approx. Cost: \$1.42



https://www.thingiverse.com/thing



BEE PUZZLE³

Thingiverse

PRINTING SPECIFICATIONS

Dimensions: 146 mm X 135 mm x 1.35 mm


Weight: 11.86 g

Time to Print: 1h 23min

Approx. Cost: \$1.17



https://www.thingiverse.com/thing



PUZZLE STAR⁴

MyMiniFactory

PRINTING SPECIFICATIONS

Dimensions: 130 mm x 121 mm x 21 mm

Weight: 52.30 g

Time to Print: 4h 27min

Approx. Cost: \$14.52 (total)



- 1. Kobayashi Fidget Cube Fat Hinge Flat by markinthebox is licensed under the Creative Commons Attribution Share Alike license.
- 2. MakerBot Fidget Gear by MakerBotPartnerLibrary is licensed under the Creative Commons Attribution Non-Commercial license.
- 3. Bee Puzzle kit by Tomo designs is licensed under the Creative Commons Attribution Non-Commercial license.
 - a. Estimates based on printing the bee puzzle at 48% scale in order to fit on the printer plate. Dimensions based on all pieces laid flat, not assembled.
- 4. Puzzle star by archluk is licensed under the Creative Commons Attribution Non-Commercial license.
 - a. Estimates based on printing the puzzle star at 90% scale in order to fit within the 5 hour time limit. Dimensions based on all pieces laid flat, not assembled.

BOOKMARKS



ANIMAL BOOKMARKS¹

PRINTING SPECIFICATIONS

Dimensions: 82 mm X 64 mm x 1.4 mm

Weight: 4.59 g Time to Print: 29min

Approx. Cost: \$0.46

https://tinyurl.com/printables-anim



CACTUS BOOKMARK²


MyMiniFactory

PRINTING SPECIFICATIONS

Dimensions: 94 mm X 37 mm x 1.2 mm

Weight: 1.43 g Time to Print: 11min Approx. Cost: \$0.14





GEAR BOOKMARK³

Printables

PRINTING SPECIFICATIONS

Dimensions: 90 mm X 26 mm x 1.5 mm

Weight: 2.28 g Time to Print: 15min Approx. Cost: \$0.23



https://tinyurl.com/printables-gear-boo



STITCH BOOKMARK⁴

MyMiniFactory

PRINTING SPECIFICATIONS

Dimensions: 79 mm x 29 mm x 2 mm

Weight: 2.00 g Time to Print: 13min Approx. Cost: \$0.20



- 1. Animal Bookmarks by Dan Bliss Design is licensed under the Creative Commons (4.0 International License) Attribution-NonCommercial license.
 - a. Estimates based off printing the triple set.
- 2. Cactus Bookmark by ScrapPrinting is licensed under the Creative Commons Attribution Non-Commercial license.
- 3. Bookmark by ChrisJohnson 318149 is licensed under the Creative Commons (International License) Public Domain.
- 4. Stitch bookmark by FloXx3 is licensed under the Creative Commons (4.0 International License) Attribution-NonCommercial license.

GREAT FOR GIFTS



GIFT BOX¹

Printable

PRINTING SPECIFICATIONS

Dimensions: 52 mm x 37 mm x 37 mm

Weight: 38.59 g (total, 2 pieces)

Time to Print: 3h 18min (total, 2 pieces)

Approx. Cost: \$3.86 (total)

https://tinyurl.com/printables-gift-box



GIFT CARD BOX²

Printables

PRINTING SPECIFICATIONS


Dimensions: 77 mm x 90 mm x 21 mm

Weight: 85.21 g (total, 3 pieces)

Time to Print: 7h 30min (total, 3 pieces)

Approx. Cost: \$8.52 (total)

https://tinyurl.com/printables-gift-card



HEART STORAGE BOX³

Printables

PRINTING SPECIFICATIONS

Dimensions: 95 mm X 85 mm x 28 mm

Weight: 107.79 g

Time to Print: 8h 59min (total, 5 pieces)

Approx. Cost: \$10.78

https://tinyurl.com/printables-heart-box



HEART VASE⁴

MyMiniFactory

PRINTING SPECIFICATIONS

Dimensions: 99 mm x 98 mm x 30 mm

Weight: 74.64 g (total, 2 pieces)

Time to Print: 6h 26min (total, 2 pieces)

Approx. Cost: \$7.46 (total)



- 1. <u>Gift Box</u> by <u>DLesaffre 101217</u> is licensed under a <u>Creative Commons (4.0 International License)</u> <u>Attribution-NonCommercial</u> license. a. The bow needs to be printed at 105% scale in order to fit properly around the box.
- 2. <u>Awesome Gift Card Gift Box</u> by <u>AussieTheArtist</u> is licensed under a <u>Creative Commons (4.0 International License) Attribution</u> license. a. Estimates based on printing the plain top, plain bottom, and mech parts at 90% of original size.
- 3. <u>Gift Heart Storage</u> by <u>bcegatien 1512852</u> is licensed under a <u>Creative Commons (4.0 International License) Attribution—Noncommercial —Share Alike</u> license.
 - a. Estimates based on printing all 5 parts at 70% original size.
- 4. <u>Heart Vase</u> by <u>Slimprint</u> is licensed under a <u>Creative Commons (4.0 International License)</u> <u>Attribution-NonCommercial</u> license.

SPRING HAS SPRUNG!



SPRING LEGO WREATH¹

Thingiverse

PRINTING SPECIFICATIONS

Dimensions: see footnote

Weight: 446.75 g (total, 21 pieces)

Time to Print: 41h 32min (total, 21 pieces)

Approx. Cost: \$44.68 (total) https://www.thingiverse.cor





EASTER LILY²

Printables

PRINTING SPECIFICATIONS

Dimensions: see footnote Weight: 7.87 g (total, 2 pieces) Time to Print: 49min (total, 2 pieces)

Approx. Cost: \$0.79 (total)

https://tinyurl.com/printables-easte



FLOWER POWER COASTERS³

Thingiverse

PRINTING SPECIFICATIONS

Dimensions: 95 mm X 95 mm x 4 mm

Weight: 22.04 g

Time to Print: 2h 1min

Approx. Cost: \$2.20



https://www.thingiverse.com/t



BUNNIES⁴

PRINTING SPECIFICATIONS

Dimensions: 162 mm x 93 mm x 3 mm (total)

Weight: 22.40 g (total, 2 pieces)



- - a. Estimates based on printing all pieces at 80% size: 6 branches, 3 studs, 6 centers, and 6 flowers. Each branch is approximately 176
- mm long. 2. <u>Easter lily</u> by <u>KT3Dprint</u> is licensed under a <u>Creative Commons (4.0 International License) Attribution—Noncommercial—No Derivatives</u>
- a. Estimates based on printing the lily and Stem1.

 3. Flower Power Coaster Set by filypretzel is licensed under the Creative Commons Attribution Non-Commercial license.

 a. Estimates based on printing only the chrysanthemum coaster.

 4. Rabbit / Bunly by Raf3D is licensed under a Creative Commons (4.0 International License) Attribution—Noncommercial—No erivatives license.
 - a. Estimates based on printing the bunny and stand.



EARTH DAY - APRIL 22



EARTH DAY TOPPER¹

MyMiniFactory

PRINTING SPECIFICATIONS

Dimensions: 124 mm X 54 mm x 1 mm

Weight: 1.76 g
Time to Print: 14min
Approx. Cost: \$0.18





HAND FLOWERPOT²

Thingiverse

PRINTING SPECIFICATIONS

Dimensions: 79 mm X 79 mm x 93 mm

Weight: 59.55 g
Time to Print: 5h 12min
Approx. Cost: \$5.96

ese com/thing:2228062

https://www.thingiverse.com/thing:2228062



NATURE STENCIL SET³

Printables

PRINTING SPECIFICATIONS

Dimensions: 63.5 mm X 63.5 mm x 2.5 mm

Weight: 7.50 g Time to Print: 44min Approx. Cost: \$0.75



https://tinyurl.com/printables-nature-stencils



FREDDY THE FROG PLANTER⁴

Printables

PRINTING SPECIFICATIONS

Dimensions: 69 mm x 57 mm x 48 mm

Weight: 34.20 g
Time to Print: 3h 10min

Approx. Cost: \$3.42



https://tinyurl.com/printables-frog-planter

- 1. <u>Earth Day topper</u> by <u>Mamy Wydruki</u> is licensed under the <u>Creative Commons Attribution Non-Commercial No Derivatives</u> license.
- 2. Rough Poly Hand Flowerpot by Despild is licensed under the Creative Commons Attribution Non-Commercial No Derivatives license. a. Estimates based on printing this object at 400% of its original size.
- 3.3<u>D printable stencil set (Nature theme)</u> by <u>MaroonMatador 49959</u> is licensed under a <u>Creative Commons (4.0 International License)</u> <u>Attribution—Noncommercial—Share Alike</u> license.
- 4. Freddy the Frog Planter by RuralRoots3D is licensed under a Creative Commons (4.0 International License) Attribution-NonCommercial
 - a. Estimates based on printing the planter at 1500% of its original size.

14

COLLEGE DECISION DAY - MAY 1



CSU RAM KEYCHAIN¹

Thingiverse

PRINTING SPECIFICATIONS

Dimensions: 32 mm X 32 mm x 3 mm

Weight: 2.37 g
Time to Print: 14min
Approx. Cost: \$0.24

https://www.thingiverse.com/thing:202872



CU-BOULDER BUFF²

Thingiverse

PRINTING SPECIFICATIONS

Dimensions: 83 mm X 61 mm x 10 mm

Weight: 26.82 g (total, 2 pieces)

Time to Print: 2h 30min (total, 2 pieces)

Approx. Cost: \$2.68 (total)

https://www.thingiverse.com/thing:31132



SCHOOL OF MINES KEYCHAIN³

Thingiverse

PRINTING SPECIFICATIONS

Dimensions: 100 mm X 99 mm x 21 mm


Weight: 56.37 g

Time to Print: 4h 17min

Approx. Cost: \$5.64



https://www.thingiverse.com/thing:2772695



CU-DENVER LYNX⁴

Thingiverse

PRINTING SPECIFICATIONS

Dimensions: 88 mm x 38 mm x 5.5 mm

Weight: 6.79 g Time to Print: 44min Approx. Cost: \$0.68

https://www.thingiverse.com/thing:369929



a. Estimates based on printing the 0.2 file. Our printer only prints in one solid color at a time. Yellow details can be added with paint.

2. <u>CU Buffaloes</u> by <u>boulderbuff64</u> is licensed under the <u>Creative Commons - Attribution</u> license.

a. Estimates based on printing both the fill and outline.

3. <u>Colorado School of Mines Key Chain</u> by <u>E2khaan141</u> is licensed under the <u>Creative Commons - Attribution - Share Alike</u> license. a. Estimates based on printing the keychain file.

4. <u>University of Colorado Denver Lynx</u> by <u>Pwtrull</u> is licensed under the <u>Creative Commons - Attribution - Share Alike</u> license.



STAR WARS DAY - MAY 4



STAR WARS LOGO¹

Thingiverse

PRINTING SPECIFICATIONS

Dimensions: 99 mm X 66 mm x 27 mm

Weight: 60.40 g (total, 2 pieces)

Time to Print: 5h 11min (total, 2 pieces)

Approx. Cost: \$6.04 (total) https://www.thingiverse.com/thing:200695





IMPERIAL STAR DESTROYER²

Thingiverse

PRINTING SPECIFICATIONS

Dimensions: 152 mm X 84 mm x 41 mm

Weight: 56.96 g

Time to Print: 4h 53min

Approx. Cost: \$5.70



https://www.thingiverse.com/thing:280206



MOVEABLE R2D2³

Thingiverse

PRINTING SPECIFICATIONS

Dimensions: 56 mm X 53 mm x 74 mm

Weight: 52.18 g

Time to Print: 5h 1min

Approx. Cost: \$5.22



https://www.thingiverse.com/thing:970868



GREEDO BUST⁴

MyMiniFactory

PRINTING SPECIFICATIONS

Dimensions: 36 mm x 39 mm x 54 mm

Weight: 14.34 g

Time to Print: 1h 21min

Approx. Cost: \$1.43



mmf.io/o/16669

- 1. <u>Star Wars Logo</u> by <u>jcarolinares</u> is licensed under the <u>Creative Commons Attribution Non-Commercial Share Alike</u> license. a. Estimates based on printing both pieces at 90% of their original size.
- 2. <u>Imperial Star Destroyer Star Wars High Detail</u> by <u>nikoli2803</u> is licensed under the <u>Creative Commons Attribution</u> license. a. Estimates based on printing the ship at 95% original size to fit within time limits.
- 3. Moveable R2D2 by Joe Snuffy is licensed under the Creative Commons Attribution Share Alike license.
- 4. <u>Greedo from Star Wars</u> by <u>jeremyconnaughton</u> is licensed under a <u>Creative Commons (4.0 International License) Attribution-NonCommercial</u> license.

MOTHER'S DAY - MAY 12



MOTHER'S DAY SCULPTURE¹

MyMiniFactory

PRINTING SPECIFICATIONS

Dimensions: 55 mm X 55 mm x 120 mm

Weight: 56.52 g

Time to Print: 4h 49min Approx. Cost: \$5.65





MOTHER'S DAY GIFT BOX²

Printables

PRINTING SPECIFICATIONS

Dimensions: 109 mm X 83 mm x 30 mm

Weight: 71.35 g (total, 2 pieces)
Time to Print: 6h 3min (total, 2 pieces)

Approx. Cost: \$7.14 (total) https://tinyurl.com/printables-mothers-box



MOTHER'S DAY PLANT STAKE³

Printables

PRINTING SPECIFICATIONS

Dimensions: 101 mm x 75 mm x 1.7 mm

Weight: 1.97g

Time to Print: 15min Approx. Cost: \$0.20

https://tinyurl.com/printables-plant-stake



MOTHER'S DAY FLOWER⁴

Thingiverse

PRINTING SPECIFICATIONS

Dimensions: see footnote

Weight: 17.04 g (total, 4 pieces)

Time to Print: 1h 35min (total, 4 pieces)

Approx. Cost: \$1.70 (total) https://www.thingiverse.com/thing:289940



- 2. Mother's Day Gift Box by chris 58077 is licensed under a Creative Commons (4.0 International License) Attribution-NonCommercial license.
 - a. Estimates are based on printing both the box and the lid at 70% of their original size.
- 3. <u>Mother's Day Plant Stake</u> by <u>Grease 194529</u> is licensed under a <u>Creative Commons (4.0 International License) Attribution-NonCommercial</u> license.
- 4. <u>Mother's Day Flower</u> by <u>hoonlove58</u> is licensed under the <u>Creative Commons Attribution</u> license. a. Estimates based on printing all 4 parts (flower, stem, leaf, base).



PRIDE MONTH - JUNE



PRONOUN BADGES¹

Thingiverse

PRINTING SPECIFICATIONS

Dimensions: 35 mm X 19 mm x 7 mm

Weight: 2.50 g Time to Print: 14min Approx. Cost: \$0.25

https://www.thingiverse.com



PRIDE RAINBOW²

MyMiniFactory

PRINTING SPECIFICATIONS

Dimensions: 70 mm X 35 mm x 20 mm

Weight: 35.49 g (total, 2 pieces)

Time to Print: 3h 4min (total, 6 pieces)

Approx. Cost: \$3.55 (total)





PRIDE KEYCHAINS³

Printables

PRINTING SPECIFICATIONS

Dimensions: 36 mm X 33 mm x 3 mm

Weight: 1.81 g Time to Print: 11min Approx. Cost: \$0.18

https://tinyurl.com/printables-keychains



PRIDE FLAGS⁴

Printables

PRINTING SPECIFICATIONS

Dimensions: 140 mm x 80 mm x 10 mm

Weight: 75.6 g

Time to Print: 6h 38min Approx. Cost: \$7.56

https://tinyurl.com/printables-pride-fl



- 1. Pronoun Badges by meanderingwhale is licensed under the Creative Commons Attribution license. a. Estimates based off printing the "They" badge.
- 2. Pride Rainbow by wafflecart is licensed under a Creative Commons (4.0 International License) Attribution—Noncommercial—Share Alike
 - a. Estimates based off printing all 6 pieces of the rainbow (one of each size/color).
- 3. Queer Pride Keychains by heartbreakballer licensed under a Creative Commons (International License) Public Domain license. a. Estimates based off printing the gay pride keychain.
- 4. Pride Flag Collection for the Qube 500 by CZoliver 1307946 is licensed under a Creative Commons (4.0 International License) —Noncommercial—Share Alike license.
 - a. Estimates based off printing the base and five stripes for the trans flag.



FEEDBACK FORM



Please take a few moments to provide us with feedback on this catalog! Responses are anonymous & will be used to improve future editions.

If you'd like to provide more direct feedback, feel free to reach out to

arodriguez-marshall@poudrelibraries.org.